

DESIGN:

Marta Ovelha @marta_ovelha







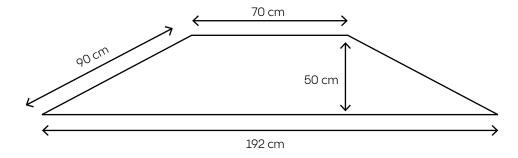












YARN

8 balls of **Bio Love** from Rosários 4, **color 1** (100% organic cotton; 50g/175m).

GAUGE

22 sts and 11 rows - 10x10 cm in double crochet, washed and blocked.

HOOK

3 mm crochet hook.

FINISHED MEASUREMENTS

See final measurements of the Shawl in the measurements chart.

A shawl in the crochet filet technique, the increases and decreases give it its asymmetrical shape. The alternating open and closed sts are reminiscent of old lace work.

SPECIAL STITCHES

Cdc: centered double crochet; made the same way as a regular dc, except you insert the hook beneath the top 2 loops and the loop just below. See picture.



Left increase in tr: treble crochet worked on the 2 bottom loops of the previous stitch.



INSTRUCTIONS

Cast on 10 ch, work in lace stitch following chart A or this written instruction:

The 3 chains worked to turn count as a 1 double crochet.

Row 1 (RS): 3 ch, on the 5th chain from the hook, 1 Cdc, 9 Cdc.

Row 2 (WS): 3 ch, 3 Cdc, 2 ch and skip 2 sts, 4 Cdc.

Row 3: 3 ch, 9 Cdc.

Row 4: 3 ch, 9 Cdc, 6 increases left in tr.

Row 5: 3 ch, 3 Cdc, 2 ch and skip 2sts, 4 Cdc, 2 ch and skip 2sts, 4 Cdc.

Row 6: 3 ch, 15 Cdc.

Row 7: 9 ch, on the 5th chain from the hook 1 Cdc, 21 Cdc.

Row 8: 3 ch , 3 Cdc, 2 ch and skip 2 sts, 4 Cdc, (2 ch and skip 2 sts, 4 Cdc) x 2.

Row 9: 3 ch, 21 Cdc.

Repeat from row 4 to 9, until Row 63.

Row 64: 3 ch, 130 Cdc, 6 increases left in Cdc

Row 65: 3 ch, 3 Cdc, 2 ch and skip 2 sts, 4 Cdc, (2 ch and skip 2 sts, 4 Cdc) x 20

Row 66: 3 ch, 135 Cdc

Row 67 to 140: 3 ch , 2 ch and skip 2 sts, 1 Cdc, 2 ch and skip 2 sts, 4 Cdc, (2 ch and skip 2 sts, 1 Cdc, 2 ch and skip 2 sts, 1 Cdc.

Row 141: 6 slst, 3 ch, 3 Cdc, $(2 \text{ ch and skip } 2 \text{ sts}, 1 \text{ Cdc}, 2 \text{ ch and skip } 2 \text{ sts}, 1 \text{ Cdc}, 2 \text{ ch and skip } 2 \text{ sts}, 4 \text{ Cdc}) \times 10, 2 \text{ ch and skip } 2 \text{ sts}, 1 \text{ Cdc}, 2 \text{ ch and skip } 2 \text{ sts}, 1 \text{ Cdc}, 2 \text{ ch and skip } 2 \text{ sts}, 1 \text{ Cdc}$

Row 142: 3 ch up, 2 ch and skip 2sts.

Row 143: 3 ch, 3 Cdc, $(2 \text{ ch and skip 2 sts, 1 Cdc, 2 ch and skip 2 sts, 1 Cdc, 2 ch and skip 2 sts, 4 Cdc)} <math>\times$ 10, 2 ch and skip 2 sts, 1 Cdc, 2 ch and skip 2 sts, 1 Cdc, 2 ch and skip 2 sts, 1 Cdc.

Row 144: 3 ch, 2 ch and skip 2 sts, 1 Cdc, 2 ch and skip 2 sts, 4 Cdc, (2 ch and skip 2 sts, 1 Cdc, 2 ch and skip 2 sts, 1 Cdc, 2 ch and skip 2 sts, 1 Cdc, 2 ch and skip 2 sts, 1 Cdc.

Row 145: 3 ch, 2 ch and skip 2 sts, 1 Cdc, 2 ch and skip 2 sts, 4 Cdc, (2 ch and skip 2 sts, 1 Cdc, 2 ch and skip 2 sts, 1 Cdc, 2 ch and skip 2 sts, 1 Cdc, 2 ch and skip 2 sts, 1 Cdc.

Row 146: 3 ch up, 2 ch and skip 2 sts, 1 Cdc, 2 ch and skip 2 sts, 4 Cdc, (2 ch and skip 2 sts, 1 Cdc, 2 ch and skip 2 sts, 1 Cdc, 2 ch and skip 2 sts, 1 Cdc, 2 ch and skip 2 sts, 1 Cdc.

Repeat from row 141 to 146, until row 204.

Row 205: 6 slst, 3 ch, 3 Cdc, 2 ch and skip 2sts, 1 Cdc, 2 ch and skip 2sts, 1 Cdc.

Row 206: 3 ch, 2 ch and skip 2 sts, 2 ch and skip 2 sts, 4 Cdc.

Row 207: 3 ch to rise, 3 Cdc, 2 ch and skip 2 sts, 1 Cdc, 2 ch and skip 2 sts, 1 Cdc.

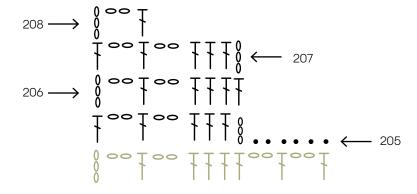
Row 208: 3 ch to rise, 2 ch and skip 2 sts, 1 Cdc.

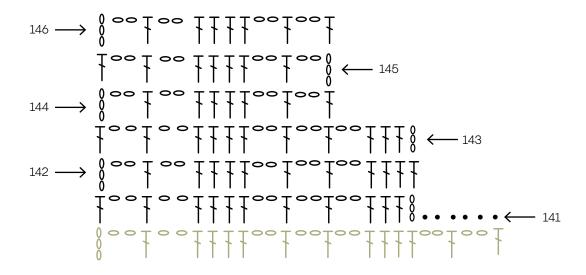
BORDER

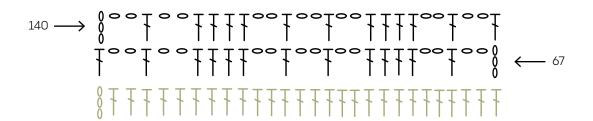
Outline the shawl in single crochet: With RS facing, work 1 complete round in sc. Cut the thread and bind off. Weave in all ends with the tapestry needle. Wash carefully with mild soap. Block the shawl to final measures.

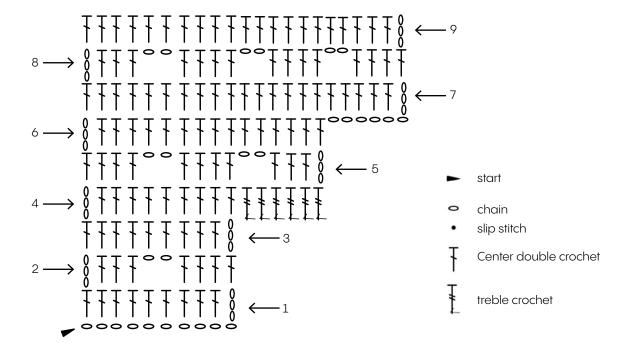


CHART A









Rosários 4.

ABBREVIATIONS

ch chain

slst slip stitch

sc single crochet

Cdc double crochet worked on the 3 loops

tr treble crochet

RS right side

WS wrong side

St/s Stitch/Sts



I would love to see the progress of your work and the final garment, please share your photos on social media using:

#MEMORIASSHAWL #ROSARIOS4BIOLOVE #ROSARIOS4

YARN

Where can I find this yarn? Send an email to:

aeral@rosarios4.com



Rosários 4.